



Solid Polymer Electrochemical Gas Sensing Technology

ES1-Cl₂-50-01 Chlorine Gas Sensor Datasheet



Easy Gas Sensor

ES1-Cl₂-50 Chlorine Gas



Part Number

01-ES1-Cl₂-50-01

>>> Futures

- Zero bias
- High sensitivity
- No electrolyte leakage
- Excellent sensitivity at low temperatures
- Stable zero point
- Low noise

Typical Applications

- Leakage Detection
- TLV-monitoring
- General Industry
- Semiconductor Industry
- Emissions
- Industrial Safety
- Environmental Monitoring
- Portable and Fixed Point Applications
- TLV Monitoring
- Water Treatment, Plants, Swimming, Pools, Chemical Industry



>>> Technical Specifications

Performance

Sensitivity	-60 nA/ppm ± 20 nA/ppm	
Zero Current	± 20nA	
Range	0-50ppm	
Maximum Overload	100ppm	
Resolution (16Bit ADC)	< 0.1ppm	
Response Time	T ₅₀ < 20s, T ₉₀ < 60s	
Repeatability	2%	
Lower Detectable Limit (LDL)	≤ 0.05ppm	
Linear Range	50 ppm	

Environment

Operating Temperature Range	-20 to +40°C
Operating Humidity Range	15-95 %RH. Non-condensing
Operating Pressure Range	800 to 1200 hPa
Storage Temperature	0 to 20℃

Operation

Operating Principle	Amperometric, 3-electrode
Bias Voltage	0 mV
Recommended Load Resistor	220 Ω
Warm Up Time	< 60 s

Lifetime

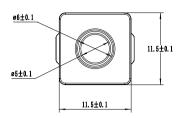
< 1 %/month
24 months
< 1 ppm
12 months
12 months

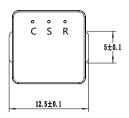
Housing

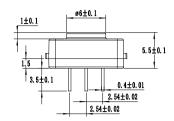
Housing Material	PPO
Weight	< 0.7g



Dimensions







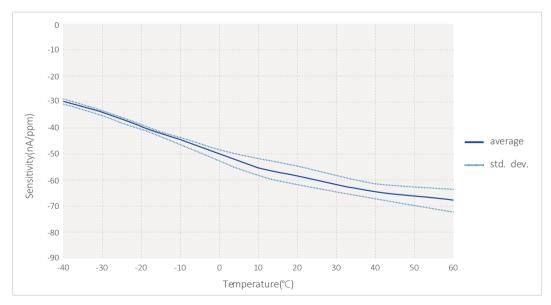
Cross Sensitivity

Gas	Formula	Test Concentration	Sensor Reading
Hydrogen Fluoride	HF	3ppm	Oppm
Carbon Monoxide	CO	100ppm	0ppm
Chlorine Dioxide	CIO ₂	1ppm	0.5ppm
Hydrogen	H ₂	1000ppm	0ppm
Hydrogen Sulphide	H_2S	10ppm	0ppm
Hydrogen Chloride	HCl	20ppm	0ppm
Ammonia	NH ₃	100ppm	0ppm
Fluorine	F_2	1ppm	0.4ppm
Ozone	O ₃	0.25ppm	0.05ppm
Sulphur Dioxide	SO ₂	5ppm	1ppm

Note

- 1) The above interference factors may vary due to different sensors and service life, please refer to the actual test results.
- 2) This table is not complete for all cross gases, other gas please contact with us.

>>> Temperature Curve



Note: The above parameters are the test results at a temperature of 25°C, a relative humidity of 50%RH and a normal pressure environment. The performance of the sensor is different under different environmental conditions. If you have any questions, please contact us.



Disclaimer

The EC Sense performance data stated above is based on data obtained under test conditions using the EC Sense gas distribution system and AQS test software. In the interest of continuous product improvement, EC Sense reserves the right to change design features and specifications without notice. We are not responsible for any loss, injury or damage caused by this. EC Sense assumes no responsibility for any indirect loss, injury or damage resulting from the use of this document, the information contained therein or any omissions or errors herein. This document does not constitute an offer to sell. The data it contains are for informational purposes only and cannot be considered a guarantee. Any use of the given data must be evaluated and determined by the user to comply with federal, state and local laws and regulations. All specifications outlined are subject to change without notice.

Marning

EC Sense sensors are designed for use in a variety of environmental conditions. However, due to the principles and characteristics of solid polymer electrochemical sensors and to ensure normal use, users must strictly follow this article during storage, assembly and operation of the module. General-purpose PCB circuit board application methods and illegal applications / violation of the application will not be covered by the warranty. Although our products are highly reliable, we recommend checking the module's response to the target gas prior to utilization to ensure on-site use. At the end of the products service life, please do not discard any electronics in the domestic waste, instead follow the local governments electronic waste recycling regulations for disposal.



Business Centre Europe and the rest of the world

EC Sense GmbH Wangener Weg 3 82069 Hohenschäftlarn, Germany Tel: +49(0)8178-99992-10 Fax: +49(0)8178-99992-11

Email: office@ecsense.com

www.ecsense.com www.ecnose.de

Business Centre

Ningbo AQSystems Technology Co., Ltd. F4-17 Buliding, Zhong Wu Technology Park No.228, Jin Gu Bei Road, Yinzhou District NingBo, Zhejiang Provence, P.R. China Post Code: 315100

Tel: +86(0)574 88097236, 88096372

Email: info@aqsystems.cn

www.ecsense.cn, www.ecnose.com