

# **Product** Data Sheet

## **Product Datasheet**

## 4HLM Hydrogen Sulfide Sensor

### Document Purpose

The purpose of this document is to present the performance specification of the 4HLM hydrogen sulfide gas sensor.

This document should be used in conjunction with the Operating Principles (OP08) and the Product Safety Datasheet (PSDS 5).

The data provided in this document are valid at 20°C, 50% RH and 1013 mBar for 3 months from the date of sensor manufacture.

Output signal can drift below the lower limit over time. For guidance on the safe use of the sensor, please refer to the Operating Principles (OP08).



Page 1 of 3





# Product Data Sheet

## Key Features & Benefits:

- Industry leading reliability
- Improved performance variability

SENSING

Low methanol response

### **Technical Specifications**

### MEASUREMENT

Operating Principle Measurement Range Maximum Overload			3-electrode electrochemical 0-100 ppm 500 ppm
		olution	0.1 ppm
(Electronics dependent)			
		Filter	None
	Sensi	itivity *	1.20 ± 0.25 μA/ppm
Response Time (T <sub>90</sub> )*			< 30 seconds
Baseline Offset (clean air)*			-0.02 to +0.2 ppm equivalent
Zero Shift (+20°C to +40°C)			< 0.1 ppm equivalent
	Repea	tability	< 2% of signal
	Li	nearity	Linear

**ELECTRICAL** 

Bias Voltage Not required

MECHANICAL

Weight 5g (approx.)

Housing Material ABS

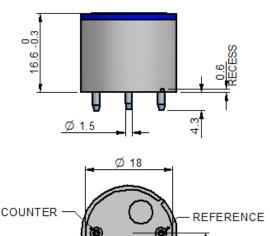
**Orientation** Any

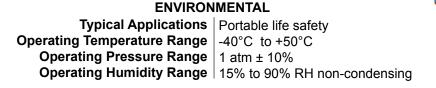
Recommended Load Resistor | 10  $\Omega$ 

# DO NOT OBSCURE

**Product Dimensions** 

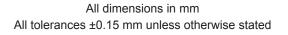






### LIFETIME

Long Term Output Drift< 2% signal drift / month</th>Recommended Storage Temp0 to 20°CExpected Operating Life2 years in airStorage Life6 months in sealed container



13

2

**IMPORTANT NOTE:** Connection should be made via PCB sockets only. Soldering to the pins will seriously damage your sensor.

\* Specifications are valid at 20°C, 50% RH and 1013 mBar, using City Technology recommended circuitry. Performance characteristics outline the performance of sensors supplied within the first 3 months. Output signal can drift below the lower limit over time.

Doc. Ref.: 4hlm.indd ECN I 4791 Issue 4 27th March 2017 Page 2 of 3



The Right Sensor Can Save A Life





# **Product** Data Sheet

### Poisoning

CiTiceLs are designed for operation in a wide range of environments and harsh conditions. However, it is important that exposure to high concentrations of solvent vapours is avoided, both during storage, fitting into instruments, and operation.

When using sensors with printed circuit boards (PCBs), degreasing agents should be used before the sensor is fitted. Do not glue directly on or near the CiTiceL as the solvent may cause crazing of the plastic.

### **Cross Sensitivity Table**

Whilst CiTiceLs are designed to be highly specific to the gas they are intended to measure, they will still respond to some degree to various other gases. The table below is not exclusive and other gases not included in the table may still cause a sensor to react.

IMPORTANT NOTE : The cross sensitivity data shown below does not form part of the product specification and is supplied for guidance only. Values quoted are based on tests conducted on a small number of sensors and any batch may show significant variation. For the most accurate measurements, an instrument should be calibrated using the gas under investigation.

Gas	Concentration Used (ppm)	4HLM (ppm H <sub>2</sub> S)
Carbon Monoxide, CO	300	< 6
Sulfur Dioxide, SO <sub>2</sub>	5	≈ 0.5
Nitric Oxide, NO	35	< 0.4
Hydrogen, H <sub>2</sub>	10,000	< 5
Nitrogen Dioxide, NO <sub>2</sub>	5	-1

### **Methanol Sensitivity**

The 4HLM CiTiceL is designed for use in applications where methanol might be present. Whilst cross sensitivity reactions on CiTiceLs are normally readily defined, the behavior of the 4HLM when exposed to methanol is significantly more complex, and can not be specified as above for carbon monoxide. The 4HLM CiTiceL is the result of an extensive development project, which has achieved, for this application, a significant performance advantage over standard 4H CiTiceLs.

#### SAFETY NOTE

This sensor is designed to be used in safety critical applications. To ensure that the sensor and/or instrument in which it is used, are operating properly, it is a requirement that the function of the device is confirmed by exposure to target gas (bump check) before each use of the sensor and/or instrument. Failure to carry out such tests may jeopardize the safety of people and property.

Every effort has been made to ensure the accuracy of this document at the time of printing. In accordance with the company's policy of continued product improvement City Technology Limited reserves the right to make product changes without notice. The products are always subject to a programme of improvement and testing which may result in some changes in the characteristics quoted. As the products may be used by the client in circumstances beyond the knowledge and control of City Technology Limited, we cannot give any warranty as to the relevance of these particulars to an application. It is the clients' responsibility to carry out the necessary tests to determine the usefulness of the products and to ensure their safety of operation in a particular application.

Doc. Ref.: 4hlm.indd ECN I 4791 Issue 4 27th March 2017 Page 3 of 3



The Right Sensor Can Save A Life