Combustible Gas Sensor Part Number: PM030-210

## **Product** Data Sheet

### **Product Datasheet**

CDH300-B Combustible Gas Sensor

#### **Document Purpose**

The purpose of this document is to present the performance specification of the CDH300-B CiTipeL.

This document should be used in conjunction with the Product Data Handbook (7pelops.pdf), the Product Safety Datasheet (PSDS 21) and the CDH300-B Instructions for Safe Use.

The data provided in this document are valid at 20°C, 50% RH and 1013 mBar for 3 months from the date of sensor manufacture. Output signal can drift below the lower limit over time. For guidance on sensor performance outside of these limits, please refer to the Product Data Handbook.

For guidance on the safe use of the sensor, please refer to the Product Data Handbook and the CDH300-B Instructions for Safe Use.



Doc. Ref.: cmp300.indd Issue 7 ECN I 4527 12th September 2016

12th September 2016



Combustible Gas Sensor Part Number: PM030-210

## **Product** Data Sheet

### **Key Features & Benefits:**

- Robust, Heavy Duty Design
- **High Poison Resistance**

### Performance Characteristics

#### **MEASUREMENT**

Operating Principle | Catalytic Oxidation

Gases Detected Most combustible gases and

vapours

0-100% LEL Range

Sensitivity\*

12 to 16 mV/%methane

**T90 Response Time\*** Poison Resistance <15 seconds Highly Resistant

H<sub>2</sub>S Filter Lifetime

Typically 1000 ppm hr Linear up to 5% methane

Linearity

**ELECTRICAL** 

Operating Voltage | 2.0 ± 0.1 VDC

**Detector Operating Current** | 300mA in recommended circuit

**Resolution** | Electronics dependant

#### **MECHANICAL**

Casing Material | Stainless steel 316

Weight

275 q (nominal)

Orientation Sensitivity | None

#### **ENVIRONMENTAL**

Operating Temperature Range | -20°C to +55°C

Operating Pressure Range | 1 atm ± 10%

Operating Humidity Range | 0-100% RH non-condensing

#### LIFETIME

Long Term Span Drift\* | <2% signal/month Long Term Zero Drift\* <2% LEL<sub>methane</sub>/month

Recommended Storage Temp 0°C to 20°C

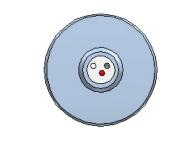
Shelf life 6 months in sealed container **Expected Operating Life** 

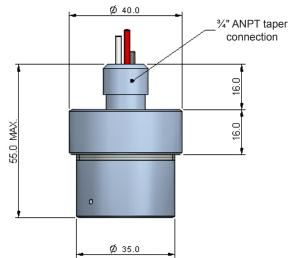
2 years in clean air Warranty

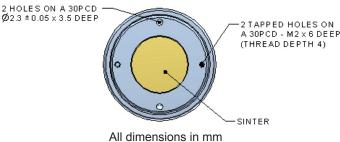
12 months from date of

despatch

### **Product Dimensions**







All tolerances ±0.15mm unless otherwise stated

### **Special Conditions for Safe Use**

The CDH300-B Gas Sensing head shall only be installed in a suitably certified increased safety enclosure, which provides physical protection for the cable, and protects the epoxy resin potting compound from light. The installation of the CDH Sensing Head in the enclosure shall maintain an ingress protection rating better than code IP54 as stated in IEC 60529.

The CDH300-B Gas Sensing Head shall not be used as a safety related device.

\* Specifications are valid at 20°C, 50%RH and 1013 mbar at a flow rate of 300 ml/min. Performance characteristics outline the performance of sensors supplied within the first 3 months. Output signal can drift below the lower limit over time.

Doc. Ref.: cmp300.indd Issue 7 ECN I 4527

12th September 2016

Page 2 of 7





Part Number: PM030-210

## **Product** Data Sheet

Product Approval

**CANADIAN STAND'S ASSOC'N** 

SP.

CSA Std C22.2 No 30-M1986

Explosion-Proof Enclosures for Use in

Class 1 Hazardous Locations Class 1, Groups A, B, C, D.

**Product Categories: Certificate Number:** 

**Approval Body: Test Standard:** 

**Approval Body:** 

**Test Standard:** 

LR 103143

SIRA CERTIFICATION SERVICE

EN 60079-0:2006 General Requirement

sira

EN 60079-1:2007 Flameproof Enclosures "d"

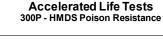
Ex d IIC T6 Gb, ⟨⟨x⟩ II2G, **(€**0518 **Product Categories:** 01 ATEX1204X **Certificate Number:** 

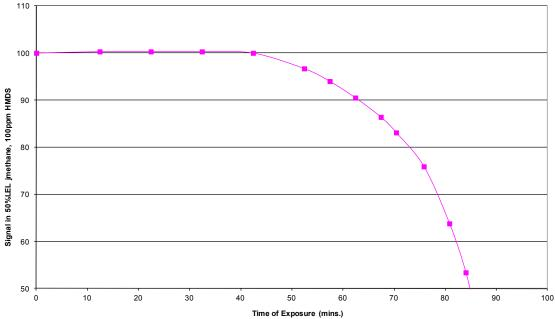
### **Poison Resistance**

The graphs below show the effects of typical silicone and sulphur containing compounds on a 300P CiTipeL®. Hexamethyl-disiloxane (HMDS) is chosen as an example of a particularly virulent poison the effects of which are irreversible. Hydrogen sulphide (H<sub>2</sub>S) is also a commonly encountered poison.

The graphs show the results of accelerated tests on unprotected sensors - in practice it is extremely unlikely continuous levels of even a few ppm of HMDS would be encountered. Similarly 100ppm H<sub>2</sub>S is approximately seven times the Short Term Exposure Limit in the UK.

From the graph, the 300P will operate for significantly longer in an environment containing silicone oil vapours than a traditional standard sensor. The effect of 100ppm H<sub>2</sub>S is also very small, and upon removal of H<sub>2</sub>S the sensor will return to its original sensitivity. In practice this means the 300P can operate for months or years in an environment where a traditional sensor may need replacing after a matter of days or weeks.





Doc. Ref.: cmp300.indd Issue 7 ECN I 4527

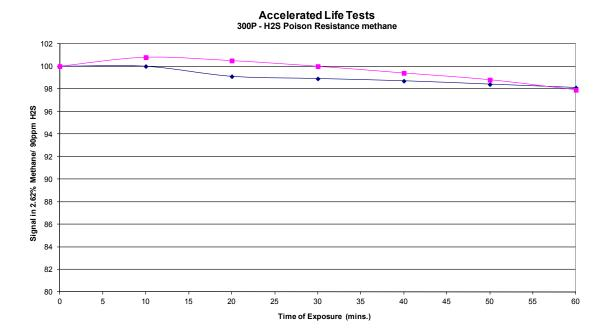
12th September 2016

Page 3 of 7

ECHNOLOGY **ENGINEERING SAFETY** 

Combustible Gas Sensor Part Number: PM030-210

## **Product** Data Sheet



### **Relative Sensitivity**

The table below shows the variation in response of a CDH300-A CiTipeL® on exposure to a range of gases and vapours at the same %LEL concentration. The figures are experimentally derived and expressed relative to the methane signal (=100).

**Note:** The results are intended for guidance only. For the most accurate measurements an instrument should be calibrated using the gas under investigation.

Combustible Gas/ Vapour	%LEL Relative Sensitivity	Combustible Gas/ Vapour	%LEL Relative Sensitivity
Methane	100	Methane	100
Propane	55	Acetone	35
n - Butane	50	Methyl Ethyl Ketone	20
n - Pentane	40	Toluene	35
n - Hexane	30	Ethyl Acetate	30
n - Heptane	35	Hydrogen	80
n - Octane	30	Ammonia	100
Methanol	70	Cyclohexane	40
Ethanol	40	Leaded Petrol	50
iso - Propyl Alcohol	35	Unleaded Petrol	40

\*Each sensitivity has been rounded to the nearest 5%



Doc. Ref.: cmp300.indd Issue 7 ECN I 4527 12th September 2016

12th September 2016

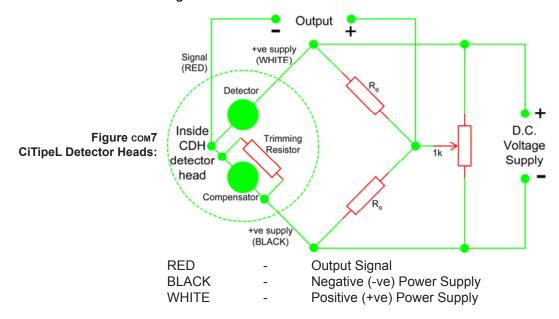
Combustible Gas Sensor Part Number: PM030-210

## **Product** Data Sheet

## Instructions specific to hazardous area installations (reference European ATEX Directive 94/9/EC, Annex II, 1.0.6.)

The following instructions apply to equipment covered by certificate number Sira 01ATEX1204X;

- 1. The equipment may be used with flammable gases and vapours with apparatus groups IIA, IIB and IIC and with temperature classifications T1, T2, T3, T4, T5 and T6.
- 2. The equipment is certified for use in ambient temperatures of -20°C to +40°C.
- 3. The equipment has not been assessed as a safety related device (as referred to by Directive 94 / 9 / EC Annex II, clause 1.5).
- 4. Installation of the equipment shall be carried out by suitably trained personnel in accordance with the applicable code of practice (e.g. EN 60079-14)
- 5. Inspection and maintenance of this equipment shall be carried out by suitably trained personnel in accordance with the applicable code of practice (e.g. EN 60079-17).
- 6. Repair of this equipment shall be carried out by suitably trained personnel in accordance with the applicable code of practice (e.g. EN 60079-19).
- 7. The CDH Gas Sensing Head shall only be installed in a suitably certified increased safety enclosure that provides physical protection for the cable and protects the epoxy resin potting compound from light. The CDH should be screwed into the de-energised enclosure until the maximum number of threads are engaged. The installation of the CDH in the enclosure shall maintain an ingress protection rating better than code IP54 as stated in EN 60529;1991. Electrical connection of the CDH Sensing Head to a suitable circuit should be made as described in Figure com 7.



Doc. Ref.: cmp300.indd Issue 7 ECN I 4527 12th September 2016 Page 5 of 7

CITY TECHNOLOGY ENGINEERING SAFETY

Part Number: PM030-210

## **Product** Data Sheet

- 8. It is recommended that confirmation of adequate sensor performance be conducted on a regular basis by means of a defined, sensor calibration procedure. The calibration frequency will depend upon the environment in which the sensor is operated and on the perceived level of risk from the build up of flammable atmospheres.
- 9. The certification of this equipment relies upon the following materials used in its construction;

Enclosure material: 316 stainless steel, which contains less than 6% magnesium.

Sinter: 316 stainless steel 316L

Cement:	DW30	CW2248/HY956EN
Manufacturer Type of compound Colour Filler type and % Other additives	Flogates & Hikley Ceramic cement Off white 40% silica 25% MgO	Ciba-Geigy Epoxy resin Beige (natural) 55.2% trihydrated Al <sub>2</sub> O <sub>3</sub> 8.3%
Surface treatments Temperature index City Tech reference	35% MgSO₄ None Stable to 475°C RM 462	None 170°C RM 497

If the equipment is likely to come into contact with aggressive substances, then it is the responsibility of the user to take suitable precautions that prevent it from being adversely affected, thus ensuring that the type of protection is not compromised.

Aggressive substances: e.g. acidic liquids or gases that may attack metals, or solvents that

may affect polymeric materials.

regular checks as part of routine inspections or establishing from Suitable precautions:

the material's data sheet that it is resistant to specific chemicals.

10. The CDH Gas Sensing Head is available in several formats depending upon the operating voltage of the sensing elements. The Certification marking is shown below using the CDH300 Gas Sensing Head as an example:





Combustible Gas Sensor Part Number: PM030-210

## **Product** Data Sheet

11. Certain substances are known to have a detrimental effect on catalytic elements as used in the CDH Gas Sensing Head.

Poisoning: Some compounds will decompose on the catalyst and form a solid barrier over the catalyst surface. This action is cumulative and prolonged exposure will result in an irreversible decrease in sensitivity. The most common of these substances are: lead or sulphur containing compounds; silicones; phosphates.

Inhibition: Certain other compounds, especially hydrogen sulphide and halogenated hydrocarbons, are absorbed or form compounds that are absorbed by the catalyst. The resultant loss of sensitivity is temporary and in most cases a sensor will recover after a period of operation in clean air.

In applications where it is suspected that poisons or inhibitors may be present, suitable protection for the CDH Gas Sensing Head should be provided.

### **SAFETY NOTE**

This sensor is designed to be used in safety critical applications. To ensure that the sensor and/or instrument in which it is used, are operating properly, it is a requirement that the function of the device is confirmed by exposure to target gas (bump check) before each use of the sensor and/or instrument. Failure to carry out such tests may jeopardize the safety of people and property.

Every effort has been made to ensure the accuracy of this document at the time of printing. In accordance with the company's policy of continued product improvement City Technology Limited reserves the right to make product changes without notice. The products are always subject to a programme of improvement and testing which may result in some changes in the characteristics quoted. As the products may be used by the client in circumstances beyond the knowledge and control of City Technology Limited, we cannot give any warranty as to the relevance of these particulars to an application. It is the clients' responsibility to carry out the necessary tests to determine the usefulness of the products and to ensure their safety of operation in a particular application.

Doc. Ref.: cmp300.indd Issue 7 ECN I 4527

12th September 2016

Page 7 of 7

