

Carbon Monoxide (CO) Gas Sensor Part Number: 2112B2055R

Product Data Sheet

Product Datasheet

4CM Carbon Monoxide CiTiceL®

Document Purpose

The purpose of this document is to present the performance specification of the 4CM carbon monoxide sensor.

This document should be used in conjunction with the 4CM Characterisation Note, Operating Principles (OP08) and the Product Safety Datasheet (PSDS 12.1).

The data provided in this document are valid at 20°C, 50% RH and 1013 mBar for 3 months from the date of sensor manufacture. For guidance on sensor performance outside of these limits, please refer to the 4CM Characterisation Note.

Output signal can drift below the lower limit over time. For guidance on the safe use of the sensor, please refer to the Operating Principles OP08.





Carbon Monoxide (CO) Gas Sensor Part Number: 2112B2055R

Product Data Sheet



Key Features & Benefits:

- Fast response and recovery time
- Superior long-term performance at temperature and humidity extremes
- Meets sensor requirements described in AQ6205-2006 and EN45544-2000

Technical Specifications

MEASUREMENT

Detection Range Filter Filter Capacity Sensitivity

Response Time (T90)* (for concentrations up to 500 ppm) **Recovery Time*** (from 100ppm down to <2 ppm)

Baseline Offset (clean air)* **Baseline Shift:** -40°C to -20°C

> -20°C to +20°C Repeatability

Operating Principle | 3-electrode electrochemical

0 to 2000 ppm

To remove acid gases See note on Page 2

> 20000 ppm hours $70 \pm 15 \text{ nA/ppm}$

≤10 s at 20°C

< 90 s (typically < 30 s)

< ±2 ppm CO equivalent

< ±3 ppm CO equivalent

< ±2 ppm CO equivalent **+20°C to +55°C** Typically < +4 ppm (+9 ppm max.)

> < ±2% CO equivalent Linearity | Linear up to 2000 ppm

ELECTRICAL

(Electronics dependent) Recommended Load Resistor

Resolution | <1 ppm typical

Bias Voltage | Not required

MECHANICAL

Housing Material | Noryl 110 Pin Material

Gold over nickel plated brass

Weight 5 q (nominal)

Orientation Sensitivity | None

ENVIRONMENTAL

Intended Use | Portable detectors for most Life

Operating Temperature Range Temperature Coefficient:

at -40°C at -20°C

at +55°C

Operating Pressure Range

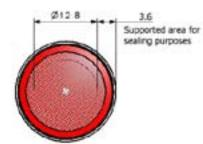
Safety applications -40°C to +55°C See Characterisation Note

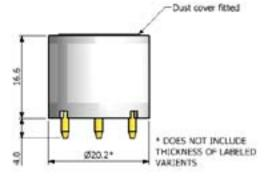
45 to 65% of signal w.r.t. +20°C 73 to 82% of signal w.r.t. +20°C 105 to 111% of signal w.r.t. +20°C

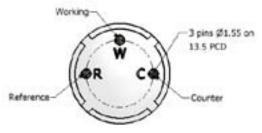
800 to 1200 mbar

Operating Humidity Range | 15% RH to 95% RH non-condensing

Product Dimensions







All dimensions in mm All tolerances ±0.15 mm unless otherwise stated

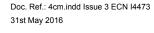
IMPORTANT NOTE:

Connection should be made via recommended mating parts only. Soldering to the sensor will result in damage and invalidate the warranty.

All performance data is based on conditions at 20°C, 50% RH and 1013 mBar, using City Technology recommended circuitry and flow rates.

Temperature data gathered on a sample of 144 sensors. Data average ± 4.5 standard deviations

Page 2 of 4





Carbon Monoxide (CO) Gas Sensor Part Number: 2112B2055R

Product Data Sheet

INTRINSIC SAFETY DATA

Maximum at 2000 ppm 0.2 mA Maximum o/c Voltage 1.3 V Maximum s/c Current <1.0 A

LIFETIME

Long Term Output Drift* | < 5% per annum

Recommended Storage Temp | 0°C to +20°C in sealed container

Expected Operating Life | 24 months in air

Storage Life | 6 months in original packaging

Standard Warranty 24 months from date of despatch

* Specifications are valid at 20°C, 50% RH and 1013 mBar, using City Technology recommended circuitry. Performance characteristics outline the performance of sensors supplied within the first 3 months. Output signal can drift below the lower limit over time.

Filter Information

Activated carbon cloth filter with high surface area:

- Removes acid gases such as SO₂, NO₂ & H₂S
- Protects from short-term (<1000 ppm hours) exposure to alcohols such as Methanol, Ethanol, & IPA

Cross Sensitivity Table

Whilst CiTiceLs are designed to be highly specific to the gas they are intended to measure, they will still respond to some degree to various other gases. The table below is not exclusive and other gases not included in the table may still cause a sensor to react.

IMPORTANT NOTE: The cross sensitivity data shown below does not form part of the product specification and is supplied for guidance only. Values quoted are based on tests conducted on a small number of sensors and any batch may show significant variation. For the most accurate measurements, an instrument should be calibrated using the gas under investigation.

Gas	Concentration Used (ppm)	Reading (ppm CO)
Acetylene (C ₂ H ₂)	100	88
Ethylene (C ₂ H ₄)	100	97
Hydrogen (H ₂)	100	< 28
Nitric Oxide (NO)	48.6	14
Nitrogen Dioxide (NO ₂)	19.5	<0.5
Chlorine (Cl ₂)	13.7	<0.5
Ethanol (C ₂ H ₅ OH)	200	0
Hydrogen Sulfide (H ₂ S)	50	0
Sulfur Dioxide (SO ₂)	20	0
Ammonia (NH ₃)	20	0

Doc. Ref.: 4cm.indd Issue 3 ECN I4473 31st May 2016 Page 3 of 4





Carbon Monoxide (CO) Gas Sensor Part Number: 2112B2055R

Product Data Sheet

Poisoning

CiTiceLs are designed for operation in a wide range of environments and harsh conditions. However, it is important that exposure to high concentrations of solvent vapours is avoided, both during storage, fitting into instruments, and operation.

When using sensors with printed circuit boards (PCBs), degreasing agents should be used before the sensor is fitted. Do not glue directly on or near the CiTiceL as the solvent may cause crazing of the plastic.

Data Matrix

Type: 2D (ECC 200) Data Matrix Code

Compliance: ISO 16022 Standard (Grades A - D)

Format: AAAABBBBBBBCCCCCCCCDDDDDDEEEE

AAAA = Gas Type
BBBBBB = Serial Number
CCCCCCCC = Part Number
DDDDDD = Date of Manufacture (expressed as yymmdd)
EEEE = Sensitivity (in nA/ppm)

SAFETY NOTE

This sensor is designed to be used in safety critical applications. To ensure that the sensor and/or instrument in which it is used, are operating properly, it is a requirement that the function of the device is confirmed by exposure to target gas (bump check) before each use of the sensor and/or instrument. Failure to carry out such tests may jeopardize the safety of people and property.

Every effort has been made to ensure the accuracy of this document at the time of printing. In accordance with the company's policy of continued product improvement City Technology Limited reserves the right to make product changes without notice. The products are always subject to a programme of improvement and testing which may result in some changes in the characteristics quoted. As the products may be used by the client in circumstances beyond the knowledge and control of City Technology Limited, we cannot give any warranty as to the relevance of these particulars to an application. It is the clients' responsibility to carry out the necessary tests to determine the usefulness of the products and to ensure their safety of operation in a particular application.

Doc. Ref.: 4cm.indd Issue 3 ECN I4473 31st May 2016 CITY TECHNOLOGY ENGINEERING SAFETY