

SPECIFICATION SHEET FOR CO SENSOR TYPE CO/SF-1000-S

PERFORMANCE CHARACTERISTICS

Nominal Range	0 – 1'000 ppm
Maximum Overload	2'000 ppm
Inboard Filter	To remove acid gases
	from flue stream
Expected Operation Life	3 years in air
Output Signal	100 ± 20 nA/ppm
Resolution	0,5 ppm
Temperature Range	- 20 ℃ to 40 ℃
Pressure Range	Atmospheric ± 10%
Pressure Coefficient	No data
T ₉₀ Response Time	< 40 sec
Relative Humidity Range	15 % to 90 % R.H.
	non-condensing
Typical Baseline Range (pure	-2 to + 2 ppm
air, 20℃)	
Maximum Zero Shift (+20℃	15 ppm
to +40℃)	
Expected Long Term Output	< 2 % signal
Drift	loss/month
Recommended Load Resistor	10 Ohm
Bias Voltage	Not recommended
Repeatability	< 2 % of signal
Output Linearity	Linear

CROSS-SENSITIVITY DATA

Interfering Gas	Cross-Sensitivity (%)
H ₂ S	0
H ₂ S SO ₂	0
NO	0
NO ₂	0
H ₂	< 60

Performance data conditions: 20 ℃, 50% RH and 1013 mbar

APPLICATIONS

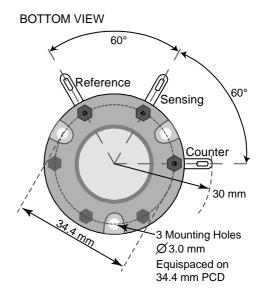
REV.: 12/2004

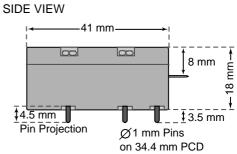
Stack/ Flue Gas Monitoring

PHYSICAL CHARACTERISTICS

Weight	~ 27 g
Position Sensitivity	None
Storage Life	Six months in
	container
Recommended Storage	5 ℃ – 20 ℃
Temperature	
Warranty Period	12 months from date
	of dispatch

Slim-Size Outline Dimensions





Phone: +41 43 311 72 00

Fax: +41 43 311 72 01 Email: info@membrapor.ch www.membrapor.ch

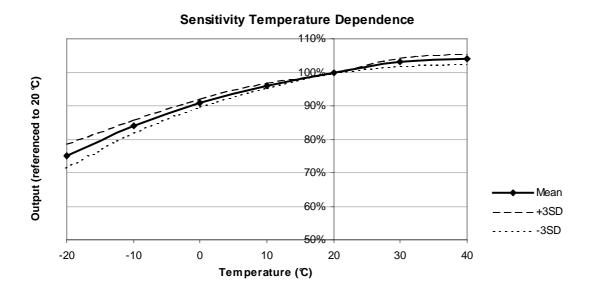
Page 1 of 1 MEMBRAPOR AG Birkenweg 2 CH-8304 Wallisellen Switzerland

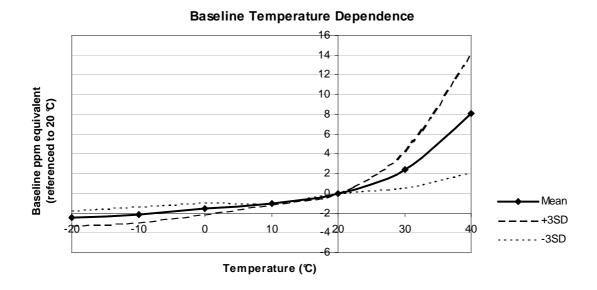


SPECIFICATION SHEET FOR CO SENSOR TYPE CO/SF-1000-S

TEMPERATURE DEPENDENCE

The output of an electrochemical sensor varies with temperature. The graphs below show the variation in output with temperature for this type of sensor. The results are shown in the graphs as a mean for a batch of sensors, along with confidence intervals corresponding to ± 3 times the standard deviation. The sensitivity dependence is expressed as a percentage of the signal at 20 °C. The shift in bas eline is shown in ppm referenced to 20 °C.





The data contained in this document is for guidance only. Membrapor AG accepts no liability for any consequential losses, injury or damage resulting from the use of this document or the information contained within it. The data is given for guidance only. Customers should test under their own conditions, to ensure that the sensors are suitable for their own requirements.

REV.: 12/2004 Page 2 of 2

Phone: +41 43 311 72 00 Fax: +41 43 311 72 01 Email: info@membrapor.ch www.membrapor.ch