

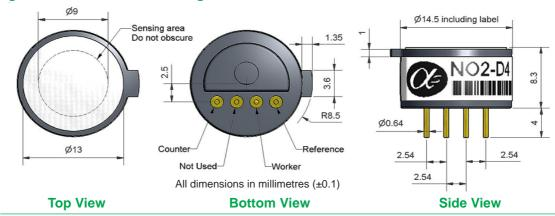


# NO2-D4 Nitrogen Dioxide Sensor Miniature Size



#### Figure 1 NO2-D4 Schematic Diagram

PATENTED



PERFORMANCE	Sensitivity Response time Zero current Resolution Range Linearity Overgas limit	nA/ppm in 10ppm NO <sub>2</sub> t <sub>90</sub> (s) from zero to 10ppm NO <sub>2</sub> ppm equivalent in zero air RMS noise (ppm equivalent) ppm NO <sub>2</sub> limit of performance warranty ppm error at full scale, linear at zero and 10ppm NO <sub>2</sub> maximum ppm for stable response to gas pulse	-200 to -450 < 35 ± 0.8 0.1 20 0 to -0.6 60
LIFETIME	Zero drift Sensitivity drift Operating life	ppm equivalent change/year in lab air % change/month in lab air, twice monthly test months until 80% original signal (24 month warranted	nd nd ) > 24
ENVIRONMENTA		C% (output @ -20°C/output @ 20°C) @ 10ppm % (output @ 50°C/output @ 20°C) @ 10ppm ppm equivalent change from 20°C ppm equivalent change from 20°C	75 to 95 90 to 105 < ± 0.6 < ± 1.5
CROSS SENSITIV	$\begin{array}{llllllllllllllllllllllllllllllllllll$	measured gas @ 20ppm $H_2S$ measured gas @ 10ppm $CL_2$ measured gas @ 50ppm $NO$ measured gas @ 20ppm $SO_2$ measured gas @ 400ppm $CO$ measured gas @ 20ppm $CO$ $CO$ $CO$ measured gas @ 20ppm $CO$ $CO$ $CO$ $CO$ $CO$ $CO$ $CO$	< -200 < 120 < 0.5 < -3 < 0.1 < 0.1 < 0.1 < 0.1 < 0.1 < 70

KEY Temperature range	oC	-20 to 50
SPECIFICATIONS Pressure range	kPa	80 to 120
Humidity range	%rh (see note below)	15 to 90
Storage period	months @ 3 to 20 <sup>O</sup> C (stored in sealed pot)	6
Load resistor	$\Omega$ (for optimum performance)	33
Weight	g	< 2

**Note:** Above 85% rh and  $40^{\circ}$ C a maximum continuous exposure period of 10 days is warranted. Where such exposure occurs the sensor will recover normal electrolyte volumes when allowed to rest at lower %rh and temperature levels for several days.



At the end of the product's life, do not dispose of any electronic sensor, component or instrument in the domestic waste, but contact the instrument manufacturer, Alphasense or its distributor for disposal instructions.

NOTE: all sensors tested and stored at ambient environments unless otherwise stated. As applications of use are outside our control, the information provided is given without legal responsibility. Customers should test under their own conditions, to ensure that the sensors are suitable for their own requirements.



chnical



# **NO2-D4 Performance Data**

### **Figure 2 Sensitivity Temperature Dependence**

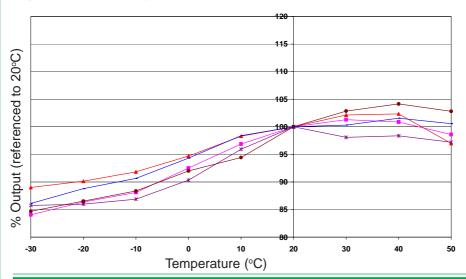


Figure 2 shows the variation in sensitivity caused by changes in temperature.

This data is taken from a typical batch of NO2-D4 sensors. Good repeatability means accurate temperature compensation.

## **Figure 3 Zero Temperature Dependence**

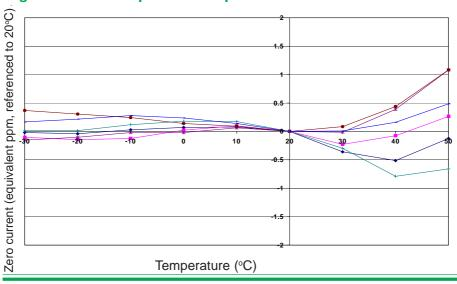
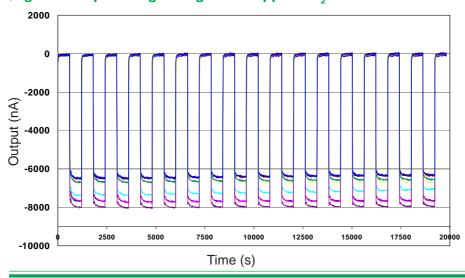


Figure 3 shows the variation in zero output caused by changes in temperature, expressed as ppm gas equivalent, referenced to zero at 20°C.

This data is taken from a typical batch of sensors.

#### Figure 4 Repeated gassing with 20ppm NO,



This hyteresis graph shows stable response when gassed repeatedly with 20ppm NO<sub>2</sub>

For further information on the performance of this sensor, on other sensors in the range or any other subject, please contact Alphasense Ltd or access our web site at "www.alphasense.com".

In the interest of continued product improvement, we reserve the right to change design features and specifications without prior notification. The data contained in this document is for guidance only. Alphasense Ltd accepts no liability for any consequential losses, injury or damage resulting from the use of this document or the information contained within. (©ALPHASENSE LTD ) Doc. Ref. NO2D4/NOV12