



# Solid Polymer Electrochemical Gas Sensing Technology

ES4-Cl<sub>2</sub>-50-01 Chlorine Gas Sensor Datasheet

**Easy Gas Sensor Solutions** 



## Easy Gas Sensor ES4-Cl<sub>2</sub>-50 Chlorine Gas



## >> Part Number

01-ES4-Cl<sub>2</sub>-50-01

## >> Futures

- Zero bias
- High sensitivity
- No electrolyte leakage
- Excellent sensitivity at low temperatures
- Stable zero point
- 🚱 Low noise

## >> Typical Applications

- Leakage Detection
- TLV-monitoring
- General Industry
- Semiconductor Industry
- Emissions
- Industrial Safety
- See Environmental Monitoring
- Portable and Fixed Point Applications
- ILV Monitoring
- Water Treatment, Plants, Swimming, Pools, Chemical Industry



## >>> Technical Specifications

| Performance                      |  |
|----------------------------------|--|
| Sensitivity                      | -60 nA/ppm ± 20 nA/ppm                       |
| <br>Zero Current                 | ± 20nA                                       |
| Range                            | 0-50ppm                                      |
| Maximum Overload                 | 100ppm                                       |
| Resolution (16Bit ADC)           | < 0.1ppm                                     |
| Response Time                    | T <sub>50</sub> < 20s, T <sub>90</sub> < 60s |
| Repeatability                    | 2%   |
| <br>Lower Detectable Limit (LDL) | ≤ 0.05ppm                                    |
| <br>Linear Range                 | 50 ppm                                       |
|                                  |  |

#### Environment

| Operating Temperature Range | -20 to +40°C              |
|-----------------------------|---------------------------|
| Operating Humidity Range    | 15-95 %RH. Non-condensing |
| Operating Pressure Range    | 800 to 1200 hPa           |
| Storage Temperature         | 0 to 20℃                  |

#### Operation

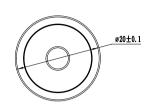
| Operating Principle       | Amperometric, 3-electrode |
|---------------------------|---------------------------|
| Bias Voltage              | 0 mV                      |
| Recommended Load Resistor | 220 Ω                     |
| Warm Up Time              | < 60 s                    |

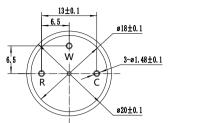
#### Lifetime

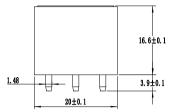
| Long-Term Drift         | < 1 %/month |
|-------------------------|-------------|
| Expected Lifetime       | 24 months   |
| Zero Drift in Clean Air | < 1 ppm     |
| Storage Life            | 12 months   |
| Warranty                | 12 months   |
| Housing                 |             |
| Housing Material        | РРО         |
| <br>Weight              | < 6g        |
|                         |             |



## Dimensions







## Cross Sensitivity

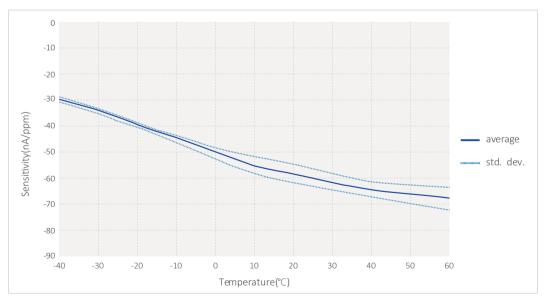
| Gas               | Formula          | Test Concentration | Sensor Reading |
|-------------------|------------------|--------------------|----------------|
| Hydrogen Fluoride | HF               | 3ppm               | Oppm           |
| Carbon Monoxide   | CO               | 100ppm             | Oppm           |
| Chlorine Dioxide  | CIO <sub>2</sub> | 1ppm               | 0.5ppm         |
| Hydrogen          | H <sub>2</sub>   | 1000ppm            | Oppm           |
| Hydrogen Sulphide | H <sub>2</sub> S | 10ppm              | Oppm           |
| Hydrogen Chloride | HCl              | 20ppm              | Oppm           |
| Ammonia           | NH <sub>3</sub>  | 100ppm             | Oppm           |
| Fluorine          | F <sub>2</sub>   | 1ppm               | 0.4ppm         |
| Ozone             | O <sub>3</sub>   | 0.25ppm            | 0.05ppm        |
| Sulphur Dioxide   | SO <sub>2</sub>  | 5ppm               | 1ppm           |

#### Note:

1) The above interference factors may vary due to different sensors and service life, please refer to the actual test results.

2) This table is not complete for all cross gases, other gas please contact with us.

## Temperature Curve



**Note:** The above parameters are the test results at a temperature of 25°C, a relative humidity of 50%RH and a normal pressure environment. The performance of the sensor is different under different environmental conditions. If you have any questions, please contact us.



#### Disclaimer

The EC Sense performance data stated above is based on data obtained under test conditions using the EC Sense gas distribution system and AQS test software. In the interest of continuous product improvement, EC Sense reserves the right to change design features and specifications without notice. We are not responsible for any loss, injury or damage caused by this. EC Sense assumes no responsibility for any indirect loss, injury or damage resulting from the use of this document, the information contained therein or any omissions or errors herein. This document does not constitute an offer to sell. The data it contains are for informational purposes only and cannot be considered a guarantee. Any use of the given data must be evaluated and determined by the user to comply with federal, state and local laws and regulations. All specifications outlined are subject to change without notice.

#### **Warning**

EC Sense sensors are designed for use in a variety of environmental conditions. However, due to the principles and characteristics of solid polymer electrochemical sensors and to ensure normal use, users must strictly follow this article during storage, assembly and operation of the module. General-purpose PCB circuit board application methods and illegal applications / violation of the application will not be covered by the warranty. Although our products are highly reliable, we recommend checking the module's response to the target gas prior to utilization to ensure on-site use. At the end of the products service life, please do not discard any electronics in the domestic waste, instead follow the local governments electronic waste recycling regulations for disposal.



### Business Centre Europe and the rest of the world

EC Sense GmbH Wangener Weg 3 82069 Hohenschäftlarn, Germany Tel: +49(0)8178-99992-10 Fax: +49(0)8178-99992-11 Email: office@ecsense.com www.ecsense.com www.ecnose.de

#### Business Centre Asia

Ningbo AQSystems Technology Co., Ltd. F4-17 Buliding, Zhong Wu Technology Park No.228, Jin Gu Bei Road, Yinzhou District NingBo, Zhejiang Provence, P.R. China Post Code: 315100 Tel: +86(0)574 88097236, 88096372 Email: info@aqsystems.cn www.ecsense.cn, www.ecnose.com

ES4-Cl<sub>2</sub>-50 Chlorine Gas Sensor\_Datasheet\_V0.1\_20210709 Copyright@2021 EC Sense GmbH