

4HS+ CITICEL®
Hydrogen Sulfide (H<sub>2</sub>S) Gas Sensor
Part Number: 2112B2025

# **Product** Data Sheet

# **Product Datasheet**

4HS+ Hydrogen Sulfide CiTiceL®

# **Document Purpose**

The purpose of this document is to present the performance specification of the 4HS+ CiTiceL.

This document should be used in conjunction with Operating Principles (OP08) and the Product Safety Datasheet (PSDS 5).

The data provided in this document are valid at 20°C, 50% RH and 1013 mBar for 3 months from the date of sensor manufacture. Output signal can drift below the lower limit over time. For guidance on sensor performance outside of these limits, please refer to the Operating Principles.

For guidance on the safe use of the sensor, please refer to the Operating Principles.



Doc. Ref.: 4hs+.indd Issue 3 ECN I 4592 10th October 2016 Page 1 of 3



# 4HS+ CiTiceL®

Hydrogen Sulfide (H<sub>2</sub>S) Gas Sensor Part Number: 2112B2025

# **Product** Data Sheet

**Key Features & Benefits** 

- · Industry leading reliability
- · Improved performance variability

# Technical Specifications

# **MEASUREMENT**

**Operating Principle** 3-electrode electrochemical **Measurement Range** 0-100 ppm H<sub>2</sub>S

Maximum Overload 500 ppm H<sub>2</sub>S

Filter | None

Sensitivity\*  $0.7 \pm 0.15 \mu A/ppm$ 

Response Time (T<sub>90</sub>)\* 20 seconds

Baseline Offset (clean air)\* < ±0.5 ppm equivalent

**Zero Shift (-40°C to +50°C)** | <  $\pm 0.4$  ppm equivalent

Repeatability < ±5%

**Linearity** Linear <±5%

# **ELECTRICAL**

Recommended Load Resistor  $\mid 5 \Omega$ 

Bias Voltage Not required

### **MECHANICAL**

Housing Material Noryl N110
Weight 5 g (approx.)

Orientation | Any

#### **ENVIRONMENTAL**

**Operating Temperature Range:** 

Continuous | -20°C to +40°C Intermittent | -40°C to +55°C

Operating Pressure Range | 1 atm ± 10%

Operating Humidity Range:

Continuous | 15% to 90% RH non-condensing

# INTRINSIC SAFETY DATA

Maximum at 500ppm | 0.5 mA Maximum o/c Voltage | 0.8 V Maximum s/c Current | <1.0 A

### **LIFETIME**

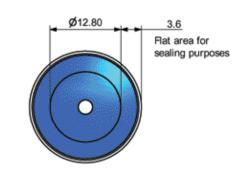
Long Term Output Drift
Recommended Storage Temp
Expected Operating Life
Storage Life

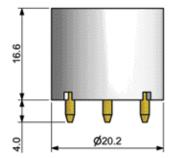
Storage Life

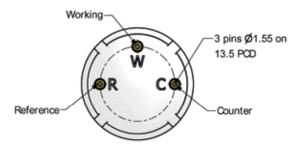
Storage Life

**Storage Life** 6 months in sealed container

# **Product Dimensions**







All dimensions in mm
All tolerances ±0.15 mm unless otherwise stated

#### **IMPORTANT NOTE:**

Connection should be made via PCB sockets only. Soldering to the pins will seriously damage your sensor and invalidate the warranty.

All performance data is based on conditions at 20°C, 50%RH and 1013mBar, using City Technology recommended circuitry. For sensor performance data under other conditions, please contact City Technology.

\* Specifications are valid at 20°C, 50% RH and 1013 mBar, using City Technology recommended circuitry. Performance characteristics outline the performance of sensors supplied within the first 3 months. Output signal can drift below the lower limit over time.

Doc. Ref.: 4hs+.indd Issue 3 ECN I 4592

10th October 2016

Page 2 of 3





Hydrogen Sulfide (H<sub>2</sub>S) Gas Sensor Part Number: 2112B2025

# **Product** Data Sheet

### **Poisoning**

CiTiceLs are designed for operation in a wide range of environments and harsh conditions. However, it is important that exposure to high concentrations of solvent vapours is avoided, both during storage, fitting into instruments, and operation.

When using sensors with printed circuit boards (PCBs), degreasing agents should be used before the sensor is fitted. Do not glue directly on or near the CiTiceL as the solvent may cause crazing of the plastic.

# **Cross Sensitivity Table**

Whilst CiTiceLs are designed to be highly specific to the gas they are intended to measure, they will still respond to some degree to various other gases. The table below is not exclusive and other gases not included in the table may still cause a sensor to react.

IMPORTANT NOTE: The cross sensitivity data shown below does not form part of the product specification and is supplied for guidance only. Values quoted are based on tests conducted on a small number of sensors and any batch may show significant variation. For the most accurate measurements, an instrument should be calibrated using the gas under investigation.

Gas	Concentration Used (ppm)	Reading (ppm H <sub>2</sub> S)
Carbon Monoxide	100	<2
Sulfur Dioxide	2	0
Nitrogen Dioxide	3	0
Nitric Oxide	25	0
Chlorine	0.5	0
Ethylene	100	0
Carbon Dioxide	5000	0
Ammonia	50	0

#### **SAFETY NOTE**

This sensor is designed to be used in safety critical applications. To ensure that the sensor and/or instrument in which it is used, are operating properly, it is a requirement that the function of the device is confirmed by exposure to target gas (bump check) before each use of the sensor and/or instrument. Failure to carry out such tests may jeopardize the safety of people and property.

Every effort has been made to ensure the accuracy of this document at the time of printing. In accordance with the company's policy of continued product improvement City Technology Limited reserves the right to make product changes without notice. The products are always subject to a programme of improvement and testing which may result in some changes in the characteristics quoted. As the products may be used by the client in circumstances beyond the knowledge and control of City Technology Limited, we cannot give any warranty as to the relevance of these particulars to an application. It is the clients' responsibility to carry out the necessary tests to determine the usefulness of the products and to ensure their safety of operation in a particular application.

Doc. Ref.: 4hs+.indd Issue 3 ECN I 4592

10th October 2016

Page 3 of 3

