

FIS GAS SENSOR SP-11-00

for HYDROCARBONS GAS DETECTION

The SP-11 is a tin di-oxide semiconductor gas sensor which has a high sensitivity to methane, propane, butane and other hydrocarbons with reduced sensitivity to alcohol. The SP-11 is suitable for general hydrocarbon gas detection.

Structure

Gas sensitive semiconductor material is formed on the alumina substrate on which the gold electrodes are printed. A thick film heater of ruthenium oxide is printed on the reverse of the substrate and placed in the plastic housing (Fig 1).

Operating conditions

Fig 2 shows the standard operating circuit for this model. The change of the sensor resistance (RS) is obtained as the change of the output voltage across the fixed or variable resistor (RL). In order to obtain the best performance and specified characteristics, the values of the heater voltage (VH) circuit voltage (VC) and load resistance (RL) must be within the range of values given in the standard operating conditions shown in the Specification table on the next page.

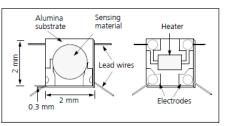


Fig 1a. Sensing element

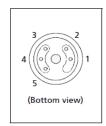


Fig 1c. Pin Layout

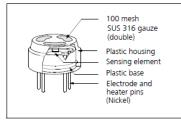


Fig 1b. Configuration

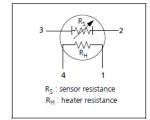


Fig 1d. Equivalent circuit

Sensitivity characteristics

Fig 3 shows the sensitivity characteristics curves of the SP-11 (typical data). Sensitivity characteristics of the FIS gas sensors are expressed by the relationship between the sensor resistance and gas concentration. The sensor resistance decreases with an increase of gas concentration based on a logarithmic function.

The sensitivity characteristics of the SP-11 is specified by the following parameters.

- Sensor resistance level: at methane 3000 ppm
- Sensor resistance change ratio: between methane 1000 and 3000 ppm

See the specification table on the next page for further details.

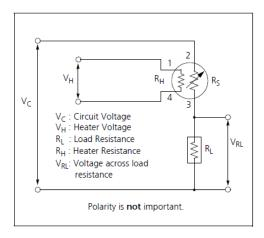


Fig 2. Standard circuit

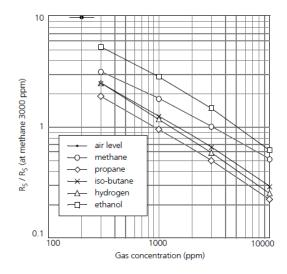


Fig3. Sensitivity characteristics



Specifications

A. Standard Operating conditions

Symbol	Parameter	Specification	Conditions etc.
VH	Heater voltage	5.0 V ± 4%	AC or DC
VC	Circuit voltage	5.0 V ± 4%	AC or DC
RL	Load resistance	Variable	P _S < 15 mW
RH	Heater resistance	$40\Omega \pm 2\Omega$	at room temperature
IH	Heater current	80 mA (Typical value)	IH = VH / RH
PH	Heater power consumption	400 mW (Typical value)	PH = VH ² / RH
PS	Power dissipation of sensing element	Less than 15 mW	$P_{S} = \frac{(VC-VRL)^{2}}{R}$

B. Environmental conditions

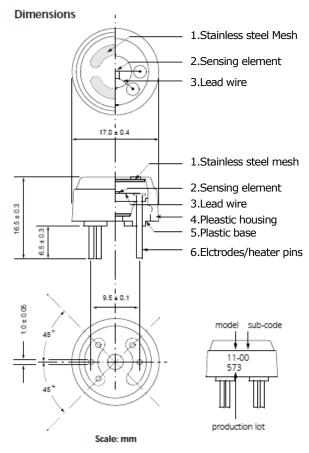
Symbol	Parameter	Specification	Conditions etc.
T _{ao}	Operating temperature	-10 °C to 50 °C	
T _{as}	Storage temp	-20 ℃ to 60 ℃	
RH	Relative humidity	Less than 95%RH	
(0.)	Oxygen	21% ± 1% (Standard condition)	Absolute minimum level : more than 18%.
(O ₂)	concentration	The sensitivity character by the variation in oxygon Please consult FIS for de	en concentration.

C. Sensitivity characteristics

Model	SP-11-00		
Symbol	Parameter	Specification	Conditions etc.
Rs	Sensor resistance	1.6kΩ to12kΩ	at 50 ppm of ammonia/air
β	Sensitivity slope	0.50 to 0.65	$rac{R_S}{R_S}$ at CH ₄ 3000 ppm R _S at CH ₄ 1000 ppm
Standard Test Conditions:		Temp: $20 \text{ °C} \pm 2 \text{ °C}$ VC: $5.0\pm1\%$ Humidity: $65\% \pm 5\%$ VH: $5.0\pm1\%$ (in clean air) RH: $10 \text{ k}\Omega\pm5\%$ Pre-heating time: more than 48 hour	

D. Mechanical characteristics

Items	Conditions		Specifications
Vibration	Frequency: Vertical amplitude: Duration:	100cpm 4mm 1hour	Should satisfy the specifications shown in the sensitivity
Drop	Acceleration: Number of impacts:	100 G 5 times	characteristics after test.



Weight: 1.75g

E. Parts and Materials

No.	Parts	Materials
1	Stainless steel mesh	SUS 316 (100 mesh, double)
2	Sensing element	Tin dioxide (SnO2)
3	Lead wire	Gold alloy (Au-Pd-Mo)
4	Plastic housing	Nylon 46 (UL94HB)
5	Plastic base	Nylon 66 (UL94HB)
6	Heater/electrode pins	Nickel

Please contact MARCH, 2017

FIS Inc. 3-36-3,Kitazono Itami,Hyogo 664-0891 Japan

Tel: +81-72-780-1800 Fax: +81-72-785-0073 http://www.fisinc.co.jp

In the interest of continued product improvement, we reserve the right to change design features without prior notice.