# **SPECIFICATION SHEET FOR CO SENSOR TYPE CO/C-1000**

### PERFORMANCE CHARACTERISTICS

Neminal Dange	0 1'000 ppm
Nominal Range	0 – 1'000 ppm
Maximum Overload	2'000 ppm
Expected Operation Life	3 years in air
Output Signal	100 ± 20 nA/ppm
Resolution	0,5 ppm
Temperature Range	- 20 °C to 45 °C
Pressure Range	Atmospheric ± 10%
Pressure Coefficient	No data
T <sub>90</sub> Response Time	< 35 sec
Relative Humidity Range	15 % to 90 % R.H.
	non-condensing
Typical Baseline Range (pure	-1 to +5 ppm
air, 20℃)	
Maximum Zero Shift (+20℃	10 ppm
to +40℃)	
Expected Long Term Output	< 2 % signal
Drift	loss/month
Recommended Load Resistor	10 Ohm
Bias Voltage	Not recommended
Repeatability	< 2 % of signal
Output Linearity	Linear

### **CROSS-SENSITIVITY DATA**

Interfering Gas <sup>(*)</sup>	Concentration	Reading
H <sub>2</sub> S	15 ppm	45 ppm
SO <sub>2</sub>	15 ppm	9 ppm
NO	40 ppm	< 20 ppm
NO <sub>2</sub>	13 ppm	-8 ppm
H <sub>2</sub>	100 ppm	< 60 ppm

 $^{(^{\circ})}$  To avoid interference from acid gases use CO/CF-1000

Performance data conditions: 20 °C, 50% RH and 1013 mbar

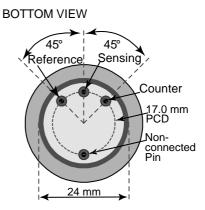
## APPLICATIONS

Continuous Air Quality Monitoring Safety and Environmental Control

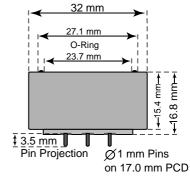
# PHYSICAL CHARACTERISTICS

Weight	~ 13 g
Position Sensitivity	None
Storage Life	Six months in
	container
Recommended Storage	5 °C – 20 °C
Temperature	
Warranty Period	12 months from date
	of dispatch

#### **Compact-Size Outline Dimensions**







REV.: 6/2004

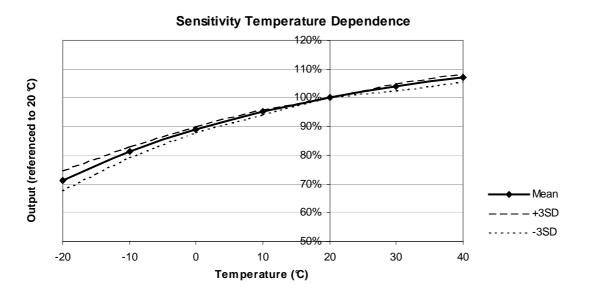
Phone: +41 43 311 72 00 Fax : +41 43 311 72 01 Email: info@membrapor.ch www.membrapor.ch Page 1 of 1

MEMBRAPOR AG Birkenweg 2 CH-8304 Wallisellen Switzerland

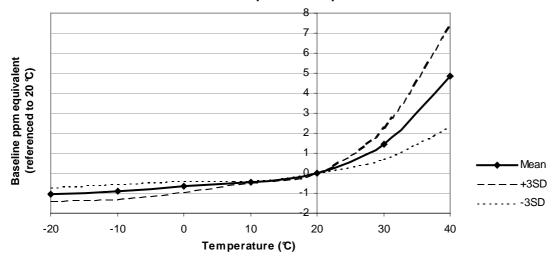
# **SPECIFICATION SHEET FOR CO SENSOR TYPE CO/C-1000**

### **TEMPERATURE DEPENDENCE**

The output of an electrochemical sensor varies with temperature. The graphs below show the variation in output with temperature for this type of sensor. The results are shown in the graphs as a mean for a batch of sensors, along with confidence intervals corresponding to  $\pm 3$  times the standard deviation. The sensitivity dependence is expressed as a percentage of the signal at 20 °C. The shift in bas eline is shown in ppm referenced to 20 °C.



**Baseline Temperature Dependence** 



The data contained in this document is for guidance only. Membrapor AG accepts no liability for any consequential losses, injury or damage resulting from the use of this document or the information contained within it. The data is given for guidance only. Customers should test under their own conditions, to ensure that the sensors are suitable for their own requirements.

REV.: 6/2004

Phone: +41 43 311 72 00 Fax : +41 43 311 72 01 Email: info@membrapor.ch www.membrapor.ch Page 2 of 2

MEMBRAPOR AG Birkenweg 2 CH-8304 Wallisellen Switzerland